



Luna

Ø 50 cm

Emiliana Martinelli

colors

 $\overline{}$

Typology Ceiling

Utilisation Indoor

230V 21 W 2650 lm 21 W 2650 lm 21 W 2650 lm 2





diffuse light

Ceiling lamp diffused light. Painted aluminium structure. Opal white methacrylate diffuser. Superior ring in methacrylate material or aluminium. LED light source integrated. Complete with electronic driver dimmable Push/Dali.

Emergency on request



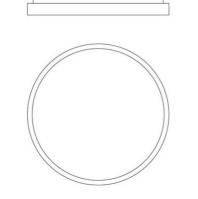
Family Luna Ceiling Typology Utilisation Indoor

Dimensions

Height 12 cm Diameter 50 cm Power supply cable 0 cm

length

Weight 5 Kg



Materials

Structure	aluminium methacrylate	Diffuser		met	hacrylate			
Voltage	230V	Watt	21 W	Watt	21 W	Watt	21 W	Watt
Power unit	Included	Lumen	2650 lm	Lumen	2650 lm	Lumen	2650 lm	Lumen
Mounting Power Supply		CRI	>80	CRI	>80	CRI	>80	CRI
woulding rower supply	Indoor	Duration	50000 k	n Duration	50000 h			Duration
Power supply	Electronic dimmable power supply	CCT	3000 K	CCT	3000 K			CCT
Dimming	Push	Energy class	F	Energy class	Е			Energy class

Dali2 Pot. 10KΩ 0-10V

1-10V

	Lumen	2650 lm	Lumen	2650 lm	Lumen	2650 lm	Lumen
	CRI	>80	CRI	>80	CRI	>80	CRI
	Duration	50000 h	Duration	50000 h			Duration
e power supply	CCT	3000 K	CCT	3000 K			CCT
e power supply	Energy class	F	Energy class	Е			Energy class

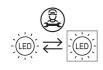
Certifications



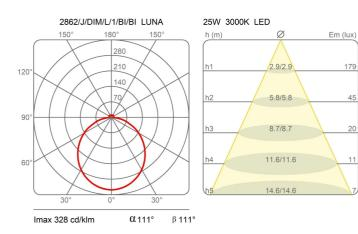








Photometric curves





Colour variant code





 \bigcirc

White/orange

White/white



Gallery

